

OREGON STATE SENATE DISTRICT

1

Outdoor recreation is a major contributor to the economy of Oregon Senate District 1.

In 2019, local recreationists and visitors spent \$1.08 billion in Oregon Senate District 1.

Spending on outdoor recreation in Senate District 1 supported:

10,000

**FULL AND PART-TIME JOBS** 

\$313 MILLION

IN WAGES AND OTHER COMPENSATION

\$295 MILLION

IN GDP CONTRIBUTIONS

\$37 MILLION



OREGON STATE SENATE DISTRICT

2

Outdoor recreation is a major contributor to the economy of Oregon Senate District 2.

In 2019, local recreationists and visitors spent \$217 million in Oregon Senate District 2.

Spending on outdoor recreation in Senate District 2 supported:

2,200 FULL AND PART-TIME JOBS

\$82 MILLION

IN WAGES AND OTHER COMPENSATION

\$99 MILLION

IN GDP CONTRIBUTIONS

\$10 MILLION



OREGON STATE SENATE DISTRICT

3

Outdoor recreation is a major contributor to the economy of Oregon Senate District 3.

In 2019, local recreationists and visitors spent \$224 million in Oregon Senate District 3.

Spending on outdoor recreation in Senate District 3 supported:

2,300

**FULL AND PART-TIME JOBS** 

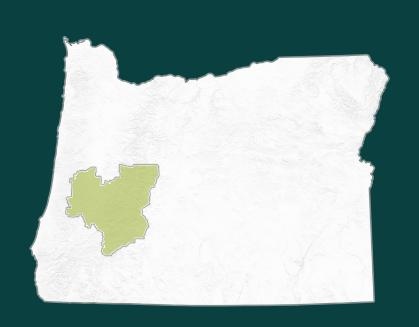
\$87 MILLION

IN WAGES AND OTHER COMPENSATION

\$118 MILLION

IN GDP CONTRIBUTIONS

\$11 MILLION



OREGON STATE SENATE DISTRICT

4

Outdoor recreation is a major contributor to the economy of Oregon Senate District 4.

In 2019, local recreationists and visitors spent \$407 million in Oregon Senate District 4.

Spending on outdoor recreation in Senate District 4 supported:

4,100
FULL AND PART-TIME JOBS

\$148 MILLION

IN WAGES AND OTHER COMPENSATION

\$186 MILLION

IN GDP CONTRIBUTIONS

\$20 MILLION



OREGON STATE SENATE DISTRICT

5

Outdoor recreation is a major contributor to the economy of Oregon Senate District 5.

In 2019, local recreationists and visitors spent \$3.47 billion in Oregon Senate District 5.

Spending on outdoor recreation in Senate District 5 supported:

30,200 FULL AND PART-TIME JOBS

\$993 MILLION

IN WAGES AND OTHER COMPENSATION

\$1.05 BILLION

IN GDP CONTRIBUTIONS

\$127 MILLION



OREGON STATE SENATE DISTRICT

6

Outdoor recreation is a major contributor to the economy of Oregon Senate District 6.

In 2019, local recreationists and visitors spent \$386 million in Oregon Senate District 6.

Spending on outdoor recreation in Senate District 6 supported:

3,800

**FULL AND PART-TIME JOBS** 

\$147 MILLION

IN WAGES AND OTHER COMPENSATION

\$194 MILLION

IN GDP CONTRIBUTIONS

\$19 MILLION



OREGON STATE SENATE DISTRICT

7

Outdoor recreation is a major contributor to the economy of Oregon Senate District 7.

In 2019, local recreationists and visitors spent \$501 million in Oregon Senate District 7.

Spending on outdoor recreation in Senate District 7 supported:

4,900

**FULL AND PART-TIME JOBS** 

\$191 MILLION

IN WAGES AND OTHER COMPENSATION

\$254 MILLION

IN GDP CONTRIBUTIONS

\$26 MILLION



OREGON STATE SENATE DISTRICT

8

Outdoor recreation is a major contributor to the economy of Oregon Senate District 8.

In 2019, local recreationists and visitors spent \$158 million in Oregon Senate District 8.

Spending on outdoor recreation in Senate District 8 supported:

1,400 FULL AND PART-TIME JOBS

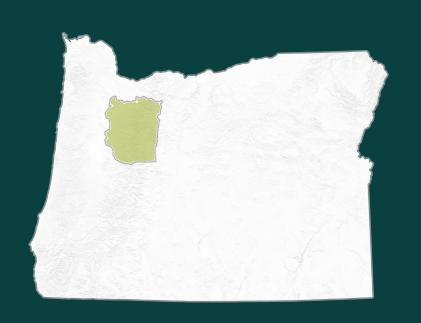
\$50 MILLION

IN WAGES AND OTHER COMPENSATION

\$63 MILLION

IN GDP CONTRIBUTIONS

\$7.6 MILLION



OREGON STATE SENATE DISTRICT

9

Outdoor recreation is a major contributor to the economy of Oregon Senate District 9.

In 2019, local recreationists and visitors spent \$190 million in Oregon Senate District 9.

Spending on outdoor recreation in Senate District 9 supported:

1,800

**FULL AND PART-TIME JOBS** 

\$69 MILLION

IN WAGES AND OTHER COMPENSATION

\$84 MILLION

IN GDP CONTRIBUTIONS

\$8.8 MILLION



OREGON STATE SENATE DISTRICT

10

Outdoor recreation is a major contributor to the economy of Oregon Senate District 10.

In 2019, local recreationists and visitors spent \$96 million in Oregon Senate District 10.

Spending on outdoor recreation in Senate District 10 supported:

800

**FULL AND PART-TIME JOBS** 


\$31 MILLION

IN WAGES AND OTHER COMPENSATION

\$43 MILLION

IN GDP CONTRIBUTIONS

\$4.2 MILLION



OREGON STATE SENATE DISTRICT

11

Outdoor recreation is a major contributor to the economy of Oregon Senate District 11.

In 2019, local recreationists and visitors spent \$150 million in Oregon Senate District 11.

Spending on outdoor recreation in Senate District 11 supported:

1,400

**FULL AND PART-TIME JOBS** 

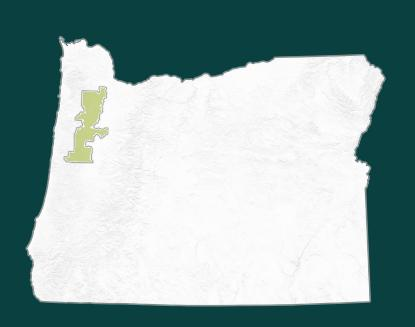
\$55 MILLION

IN WAGES AND OTHER COMPENSATION

\$77 MILLION

IN GDP CONTRIBUTIONS

\$7.4 MILLION



OREGON STATE SENATE DISTRICT

12

Outdoor recreation is a major contributor to the economy of Oregon Senate District 12.

In 2019, local recreationists and visitors spent \$64 million in Oregon Senate District 12.

Spending on outdoor recreation in Senate District 12 supported:

500

**FULL AND PART-TIME JOBS** 

\$18 MILLION

IN WAGES AND OTHER COMPENSATION

\$25 MILLION

IN GDP CONTRIBUTIONS

\$2.6 MILLION



OREGON STATE SENATE DISTRICT

13

Outdoor recreation is a major contributor to the economy of Oregon Senate District 13.

In 2019, local recreationists and visitors spent \$125 million in Oregon Senate District 13.

Spending on outdoor recreation in Senate District 13 supported:

1,300

**FULL AND PART-TIME JOBS** 

\$52 MILLION

IN WAGES AND OTHER COMPENSATION

\$64 MILLION

IN GDP CONTRIBUTIONS

\$6.4 MILLION



OREGON STATE SENATE DISTRICT

14

Outdoor recreation is a major contributor to the economy of Oregon Senate District 14.

In 2019, local recreationists and visitors spent \$19 million in Oregon Senate District 14.

Spending on outdoor recreation in Senate District 14 supported:

200

**FULL AND PART-TIME JOBS** 

\$6.2 MILLION

IN WAGES AND OTHER COMPENSATION

\$10 MILLION

IN GDP CONTRIBUTIONS

\$730,000



OREGON STATE SENATE DISTRICT

15

Outdoor recreation is a major contributor to the economy of Oregon Senate District 15.

In 2019, local recreationists and visitors spent \$49 million in Oregon Senate District 15.

Spending on outdoor recreation in Senate District 15 supported:

400

**FULL AND PART-TIME JOBS** 

\$16 MILLION

IN WAGES AND OTHER COMPENSATION

\$25 MILLION

IN GDP CONTRIBUTIONS

\$1.9 MILLION



OREGON STATE SENATE DISTRICT

16

Outdoor recreation is a major contributor to the economy of Oregon Senate District 16.

In 2019, local recreationists and visitors spent \$1.41 billion in Oregon Senate District 16.

Spending on outdoor recreation in Senate District 16 supported:

10,400

**FULL AND PART-TIME JOBS** 

\$359 MILLION

IN WAGES AND OTHER COMPENSATION

\$544 MILLION

IN GDP CONTRIBUTIONS

\$50 MILLION



OREGON STATE SENATE DISTRICT

17

Outdoor recreation is a major contributor to the economy of Oregon Senate District 17.

In 2019, local recreationists and visitors spent \$64 million in Oregon Senate District 17.

Spending on outdoor recreation in Senate District 17 supported:

600

**FULL AND PART-TIME JOBS** 

\$24 MILLION

IN WAGES AND OTHER COMPENSATION

\$36 MILLION

IN GDP CONTRIBUTIONS

\$2.8 MILLION



OREGON STATE SENATE DISTRICT

18

Outdoor recreation is a major contributor to the economy of Oregon Senate District 18.

In 2019, local recreationists and visitors spent \$82 million in Oregon Senate District 18.

Spending on outdoor recreation in Senate District 18 supported:

800

**FULL AND PART-TIME JOBS** 

\$35 MILLION

IN WAGES AND OTHER COMPENSATION

\$51 MILLION

IN GDP CONTRIBUTIONS

\$4.1 MILLION



OREGON STATE SENATE DISTRICT

19

Outdoor recreation is a major contributor to the economy of Oregon Senate District 19.

In 2019, local recreationists and visitors spent \$105 million in Oregon Senate District 19.

Spending on outdoor recreation in Senate District 19 supported:

1,200

**FULL AND PART-TIME JOBS** 

\$50 MILLION

IN WAGES AND OTHER COMPENSATION

\$60 MILLION

IN GDP CONTRIBUTIONS

\$5.9 MILLION



OREGON STATE SENATE DISTRICT

20

Outdoor recreation is a major contributor to the economy of Oregon Senate District 20.

In 2019, local recreationists and visitors spent \$190 million in Oregon Senate District 20.

Spending on outdoor recreation in Senate District 20 supported:

2,300 FULL AND PART-TIME JOBS

\$95 MILLION

IN WAGES AND OTHER COMPENSATION

\$108 MILLION

IN GDP CONTRIBUTIONS

\$11 MILLION



OREGON STATE SENATE DISTRICT

21

Outdoor recreation is a major contributor to the economy of Oregon Senate District 21.

In 2019, local recreationists and visitors spent \$82 million in Oregon Senate District 21.

Spending on outdoor recreation in Senate District 21 supported:

900

**FULL AND PART-TIME JOBS** 

\$40 MILLION

IN WAGES AND OTHER COMPENSATION

\$51 MILLION

IN GDP CONTRIBUTIONS

\$4.7 MILLION



OREGON STATE SENATE DISTRICT

22

Outdoor recreation is a major contributor to the economy of Oregon Senate District 22.

In 2019, local recreationists and visitors spent \$109 million in Oregon Senate District 22.

Spending on outdoor recreation in Senate District 22 supported:

1,100

**FULL AND PART-TIME JOBS** 

\$51 MILLION

IN WAGES AND OTHER COMPENSATION

\$74 MILLION

IN GDP CONTRIBUTIONS

\$5.9 MILLION



OREGON STATE SENATE DISTRICT

23

Outdoor recreation is a major contributor to the economy of Oregon Senate District 23.

In 2019, local recreationists and visitors spent \$56 million in Oregon Senate District 23.

Spending on outdoor recreation in Senate District 23 supported:

600

**FULL AND PART-TIME JOBS** 

\$26 MILLION

IN WAGES AND OTHER COMPENSATION

\$38 MILLION

IN GDP CONTRIBUTIONS

\$3.1 MILLION



OREGON STATE SENATE DISTRICT

24

Outdoor recreation is a major contributor to the economy of Oregon Senate District 24.

In 2019, local recreationists and visitors spent \$121 million in Oregon Senate District 24.

Spending on outdoor recreation in Senate District 24 supported:

1,400

**FULL AND PART-TIME JOBS** 

\$59 MILLION

IN WAGES AND OTHER COMPENSATION

\$72 MILLION

IN GDP CONTRIBUTIONS

\$7 MILLION



OREGON STATE SENATE DISTRICT

25

Outdoor recreation is a major contributor to the economy of Oregon Senate District 25.

In 2019, local recreationists and visitors spent \$81 million in Oregon Senate District 25.

Spending on outdoor recreation in Senate District 25 supported:

800

**FULL AND PART-TIME JOBS** 

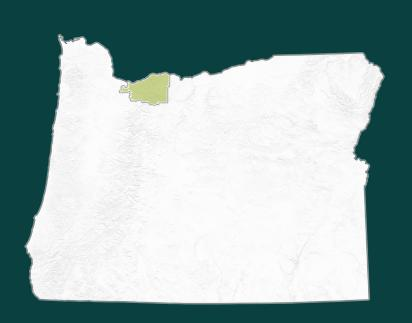
\$38 MILLION

IN WAGES AND OTHER COMPENSATION

\$55 MILLION

IN GDP CONTRIBUTIONS

\$4.4 MILLION



OREGON STATE SENATE DISTRICT

26

Outdoor recreation is a major contributor to the economy of Oregon Senate District 26.

In 2019, local recreationists and visitors spent \$446 million in Oregon Senate District 26.

Spending on outdoor recreation in Senate District 26 supported:

5,400

**FULL AND PART-TIME JOBS** 

\$212 MILLION

IN WAGES AND OTHER COMPENSATION

\$215 MILLION

IN GDP CONTRIBUTIONS

\$25 MILLION



OREGON STATE SENATE DISTRICT

27

Outdoor recreation is a major contributor to the economy of Oregon Senate District 27.

In 2019, local recreationists and visitors spent \$603 million in Oregon Senate District 27.

Spending on outdoor recreation in Senate District 27 supported:

7,700

FULL AND PART-TIME JOBS

\$300 MILLION

IN WAGES AND OTHER COMPENSATION

\$351 MILLION

IN GDP CONTRIBUTIONS

\$35 MILLION



OREGON STATE SENATE DISTRICT

28

Outdoor recreation is a major contributor to the economy of Oregon Senate District 28.

In 2019, local recreationists and visitors spent \$693 million in Oregon Senate District 28.

Spending on outdoor recreation in Senate District 28 supported:

8,100 FULL AND PART-TIME JOBS

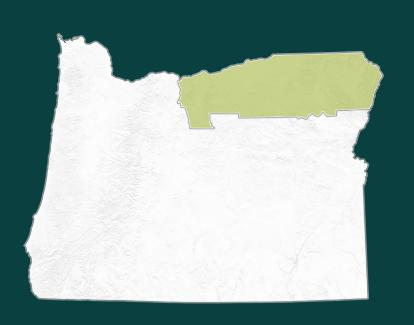
\$257 MILLION

IN WAGES AND OTHER COMPENSATION

\$275 MILLION

IN GDP CONTRIBUTIONS

\$38 MILLION



OREGON STATE SENATE DISTRICT

29

Outdoor recreation is a major contributor to the economy of Oregon Senate District 29.

In 2019, local recreationists and visitors spent \$354 million in Oregon Senate District 29.

Spending on outdoor recreation in Senate District 29 supported:

3,500 FULL AND PART-TIME JOBS

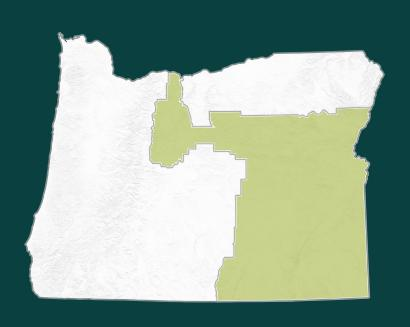
\$107 MILLION

IN WAGES AND OTHER COMPENSATION

\$124 MILLION

IN GDP CONTRIBUTIONS

\$16 MILLION



OREGON STATE SENATE DISTRICT

30

Outdoor recreation is a major contributor to the economy of Oregon Senate District 30.

In 2019, local recreationists and visitors spent \$895 million in Oregon Senate District 30.

Spending on outdoor recreation in Senate District 30 supported:

8,900 FULL AND PART-TIME JOBS

\$282 MILLION

IN WAGES AND OTHER COMPENSATION

\$300 MILLION

IN GDP CONTRIBUTIONS

\$43 MILLION